MARVEL SUPER HERDES

ADVENTURE FOLD-UP Figures

Volume 2

By George Henson







What we give you:

With this set of ADVENTURE FOLD-UP™ Figures you get four sheets of cardboard to create 3-D figures.

What you need to get:

You need scissors and paper clips. Depending upon how you want to hold the figures together you will need either glue or tape. Read ALL the instructions before beginning to put together the figures.

How to put together MARVEL SUPER HEROES ADVENTURE FOLD-UP™ Figures

1) Cut out the figures.

On the four cardboard sheets are 120 Marvel Comics Group figures. Each is surrounded by a heavy black line and some light black lines. Cut along the heavy line, NOT along the light lines.

2) Fold the figures.

Your cut out figure should have three light fines on it. Fold the cardboard on each light line so that the picture is on the outside.

Hint: If you have trouble making a straight fold, use a ruler. Put the ruler on the back of the cut out figure. Line up the light line with the edge of the ruler and press down until a straight crease appears.

3) Glue or tape the flap.

One of the four panels on the cut out figure is labeled "GLUE HERE." Put a small dab of glue on this panel.

Hint: If you want to be able to take apart the stand-up, use tape or a paper clip to hold the figure together.

4) Attach the back flap.

Fold the cardboard until the "GLUE HERE" panel is hidden by the panel showing the figure's back. The figure should look like a hollow triangular tube.

Hint: For a good fit make sure that the edge of the figure fits tight against the crease.

5) Paper clip the back.

To hold the figure while the glue dries, put a paper clip on the back panel so that it holds the stand-up together.

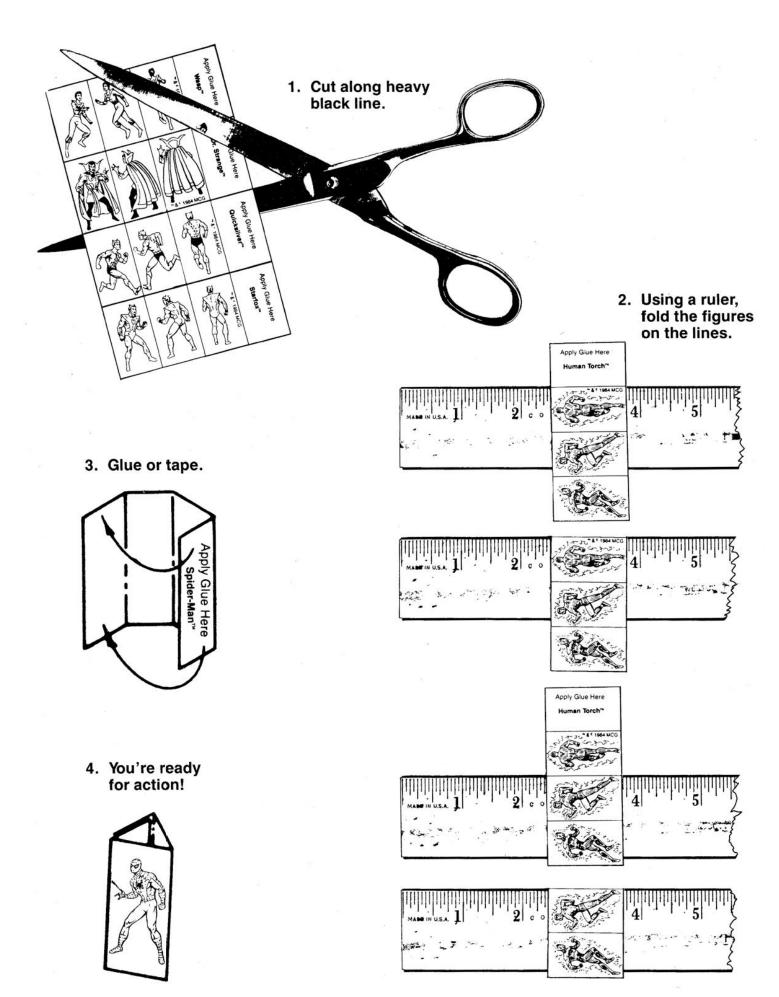
If the stand-ups fall over, tape a penny to the bottom. This provides some extra weight and helps prevent the stand-up from tipping over.


How to use MARVEL SUPER HEROES ADVENTURE FOLD-UP™ Figures


In the game box you were given some cardboard punch-out counters. Each depicted a Marvel Comics Group hero or villain and had an arrow in one corner.

These stand-ups replace most of those counters for use in the game. The stand-up is triangular with the character facing one of the points of the triangle. That corner is used just like the arrows are used with the flat counters in the original game. It shows exactly the character's location on the map.


If a hero or villain is on the ground, just lay the stand-up down on the map. If you look at the pictures on each face you will notice that he can be on his back or on his stomach.







Substitution of the coup Apply Glue Here





Apply Glue Here land the second secon





















Apply Glue Here












Apply Glue Here
** 4 * 1992 Merel
Entertainment Group

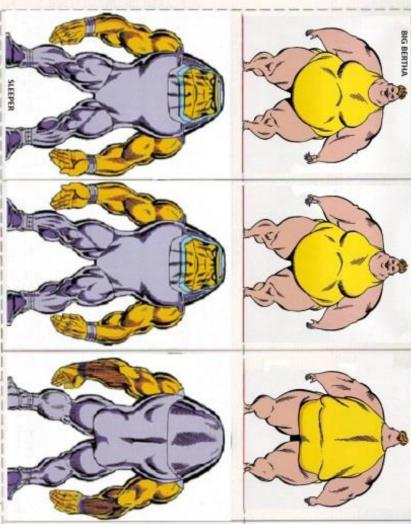


Design by George Henson Editing by Stephen Jolly Figure Illustrations by the Marvel Bullpen





Apply Glue Here is a set a set e se





Apply Glue Here turnes 1992 Marvel guand Inemnishers Apply Glue Here loves Marvel as 1982 Marvel and Group Internshipment Group







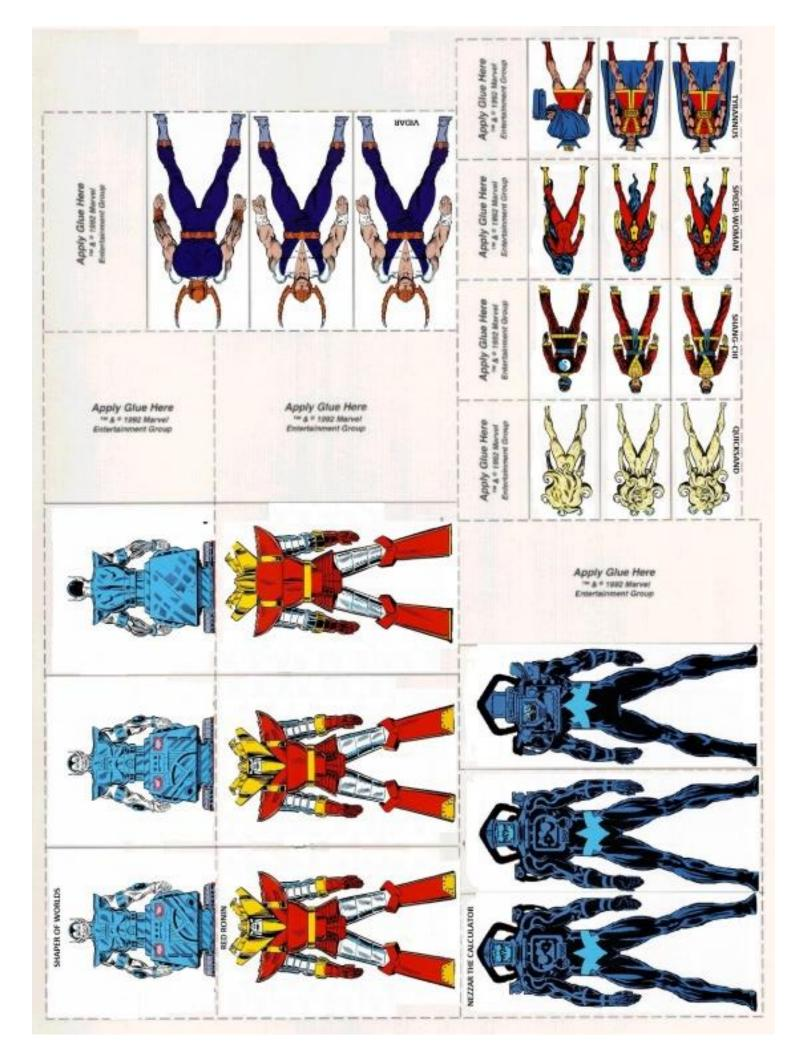
Apply Glue Here
" & = 1992 Marvel
Entertairment Group

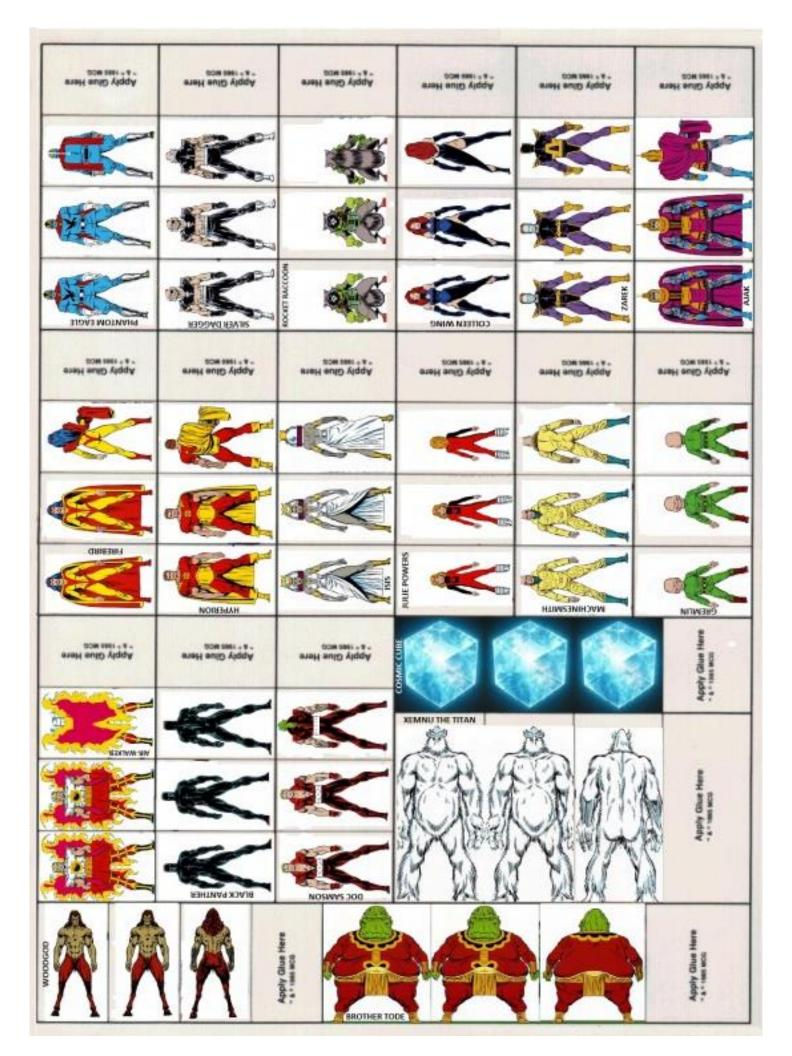





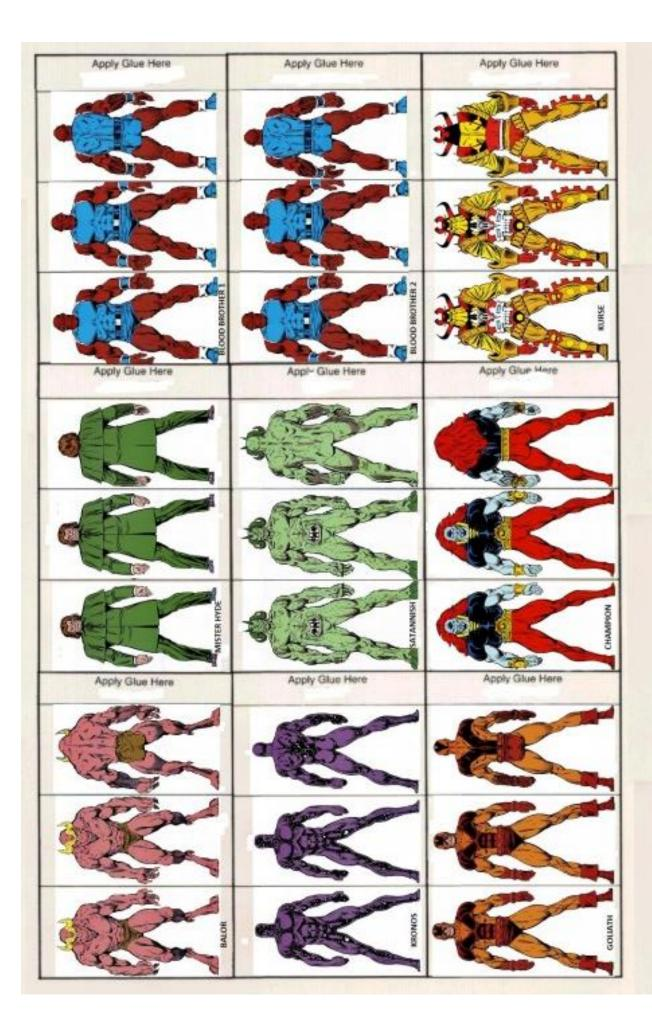





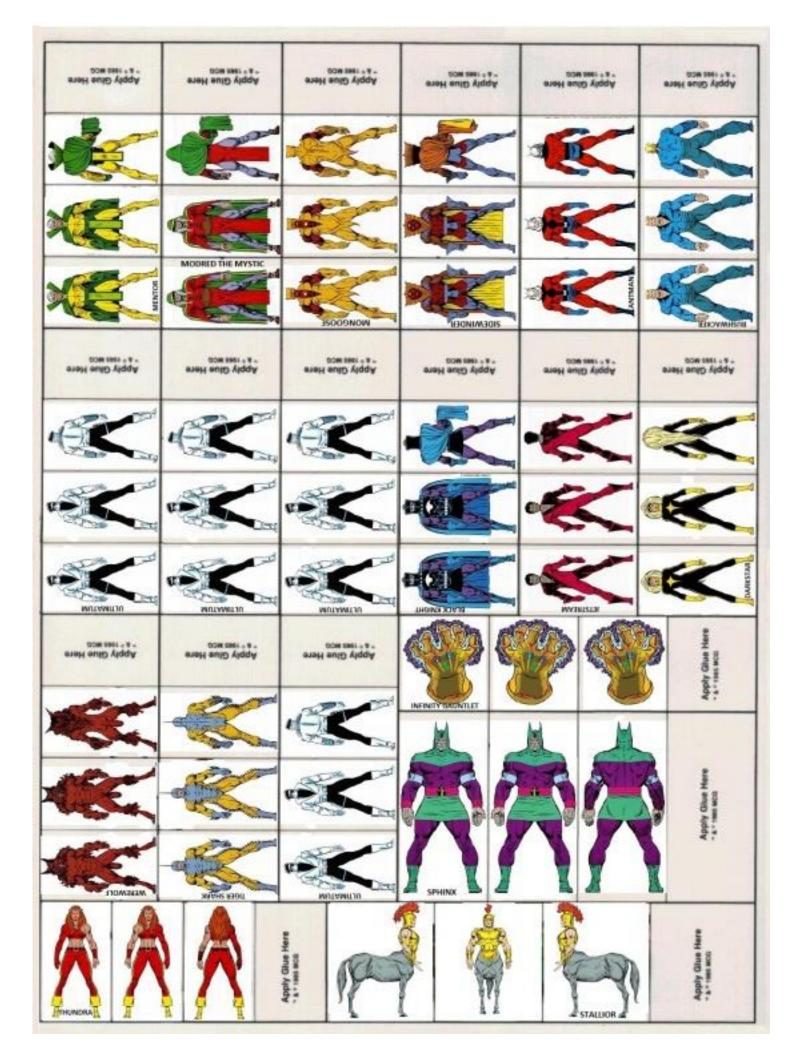


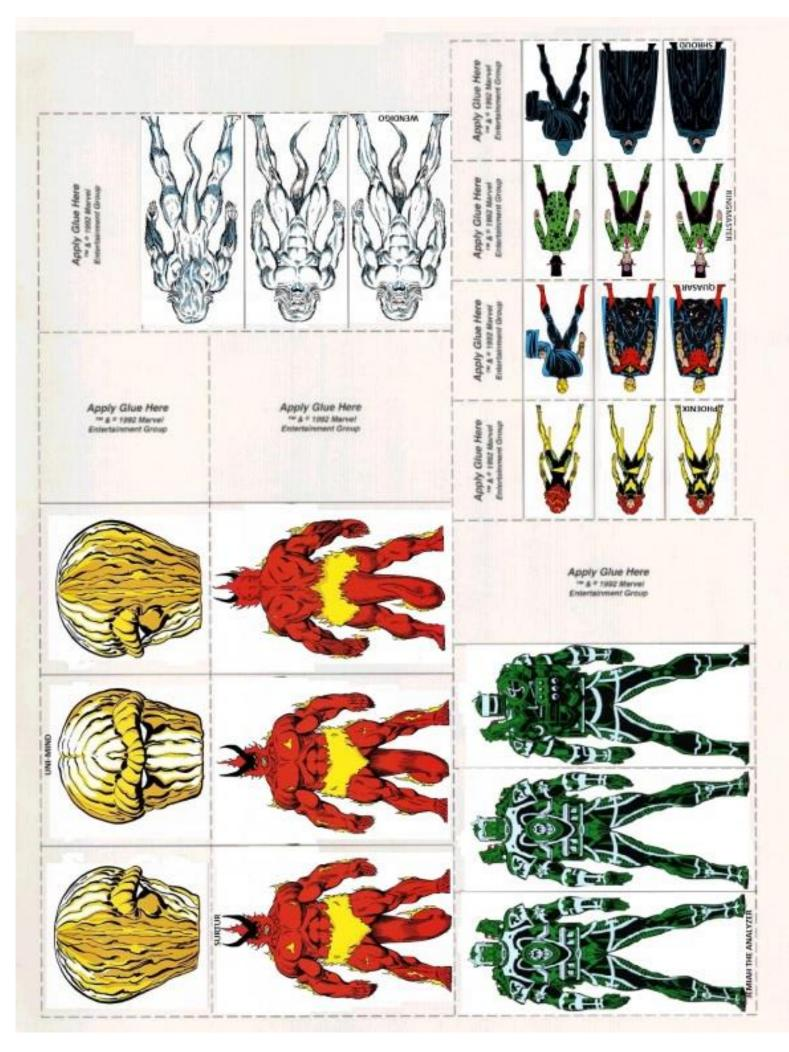


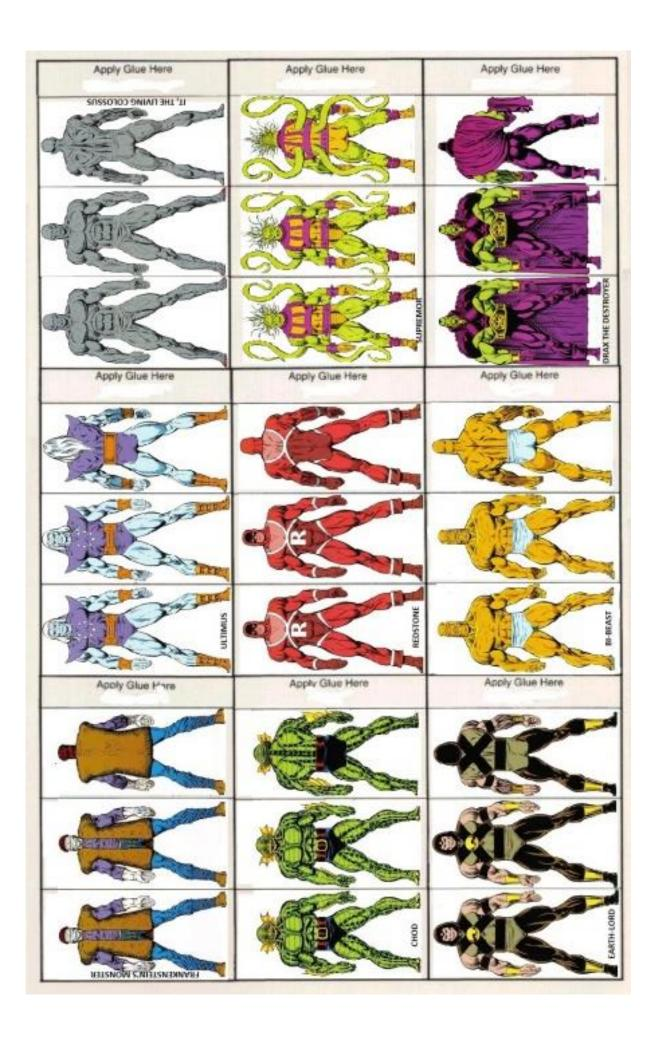








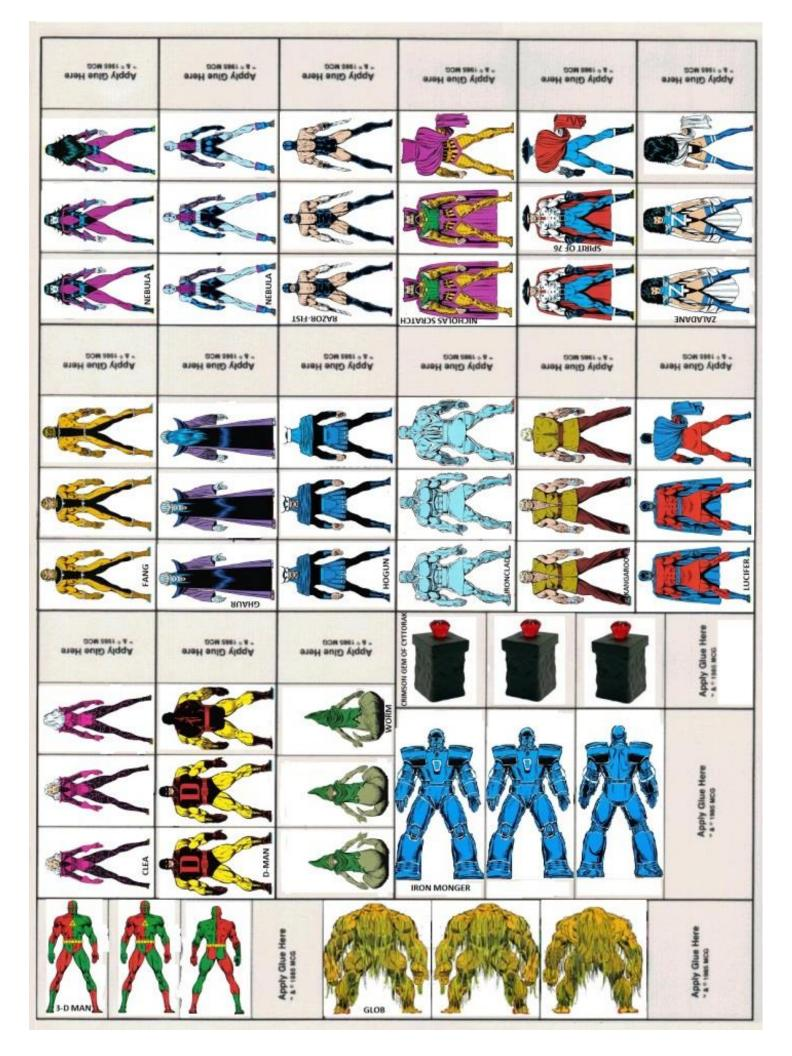


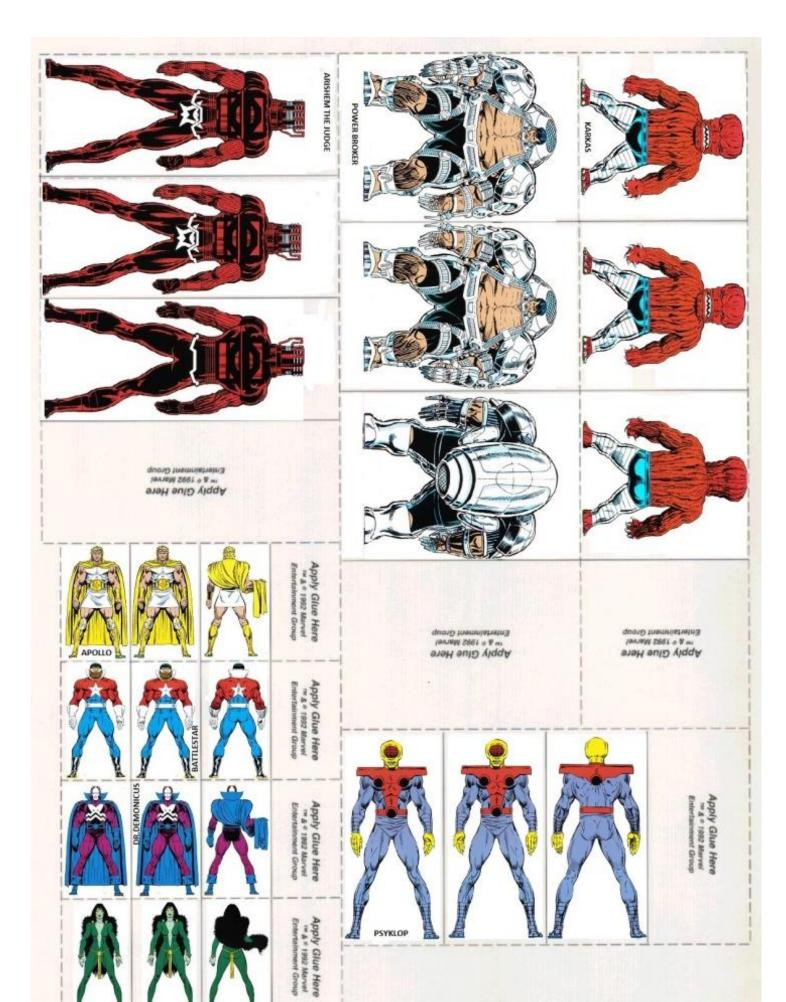








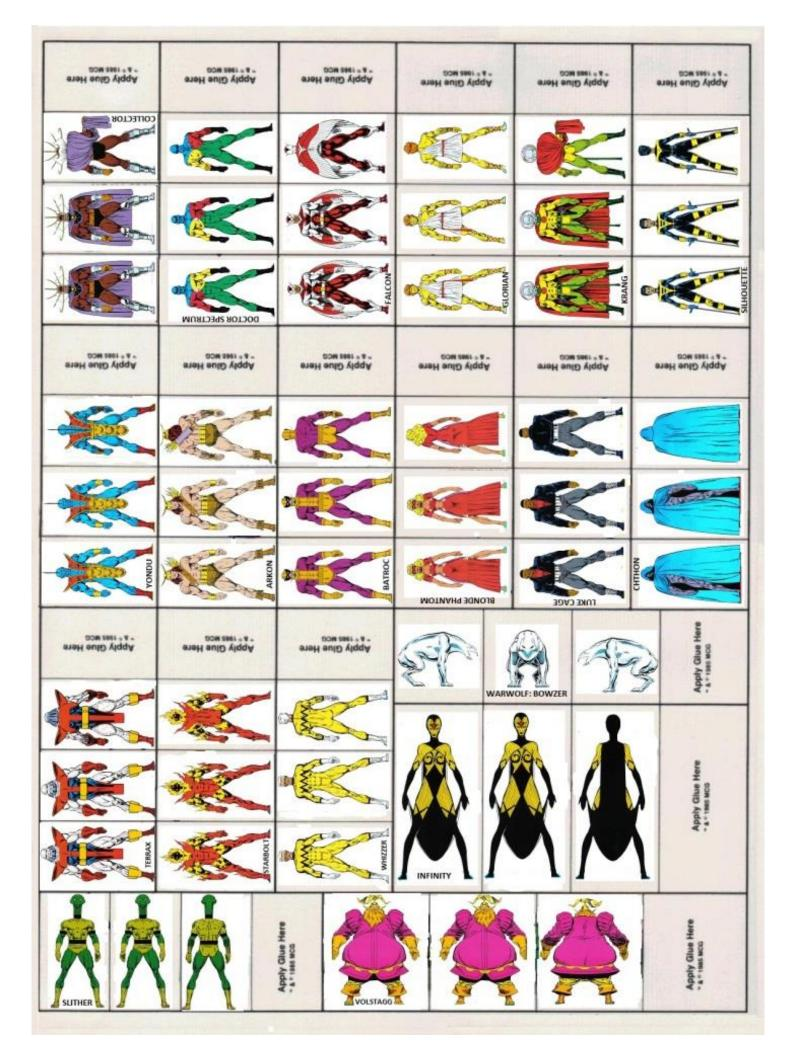


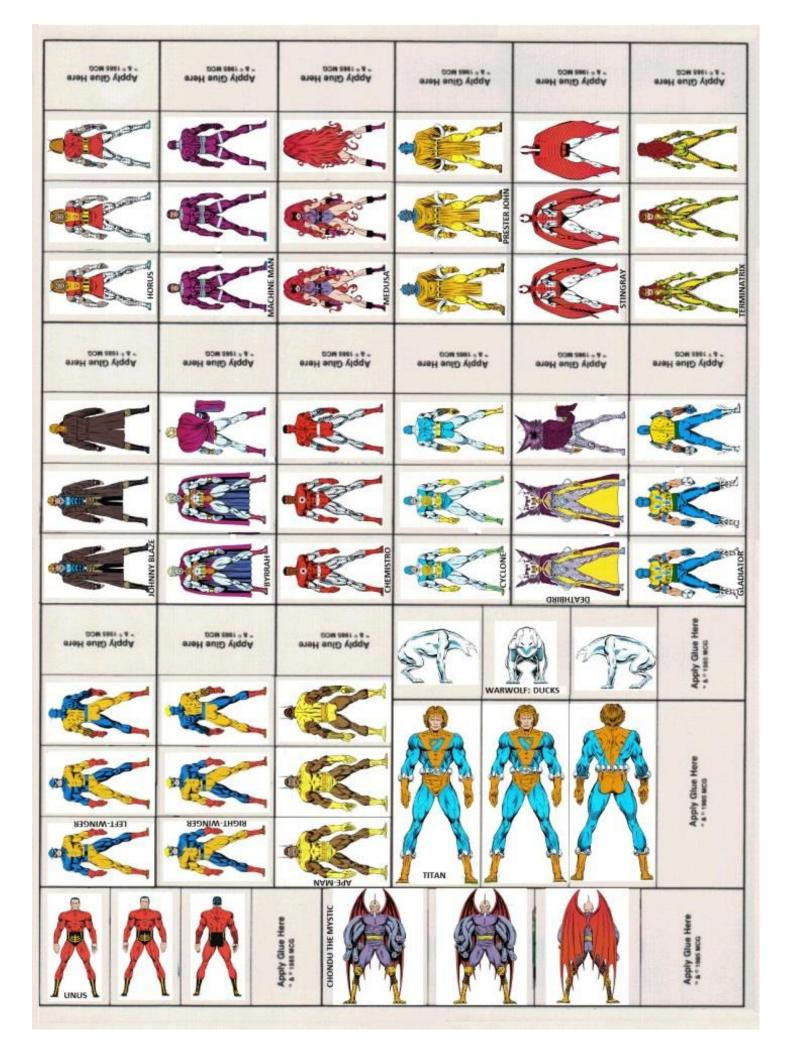


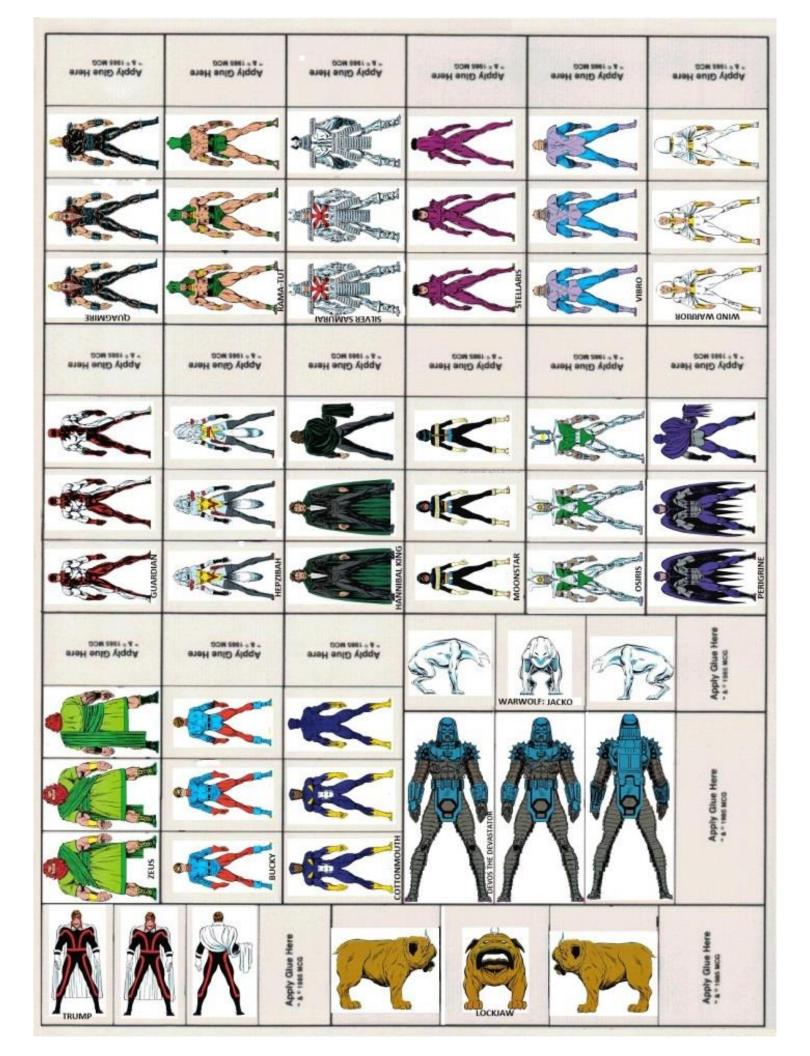





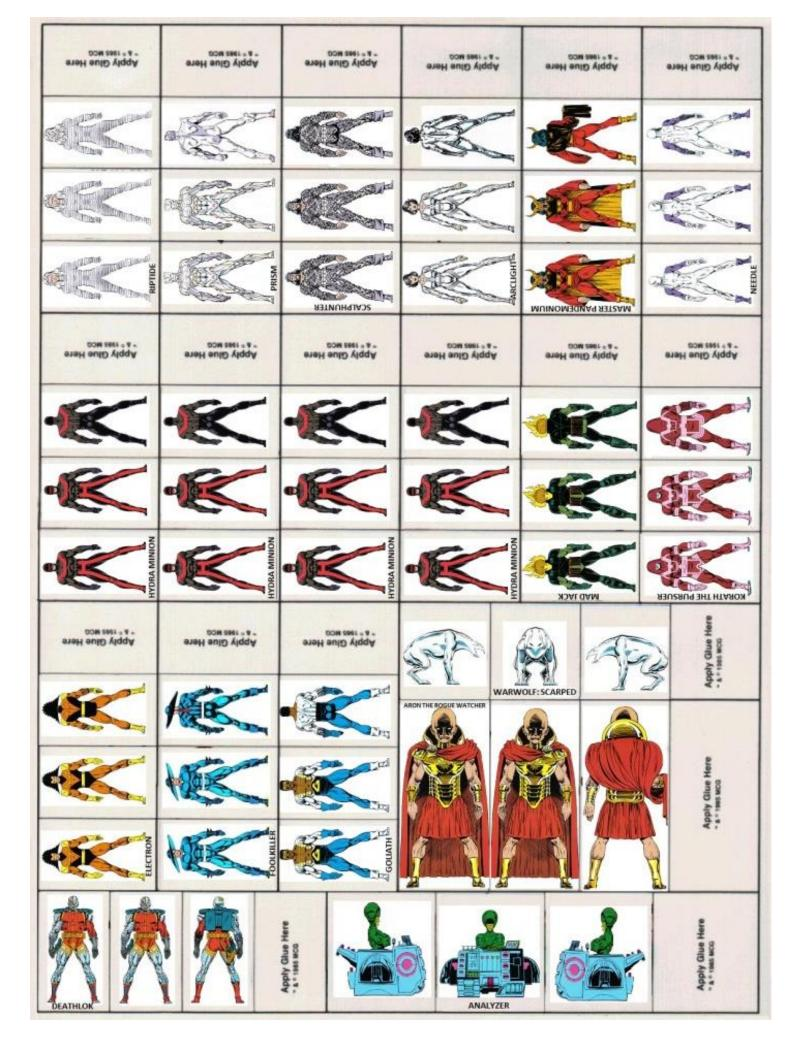







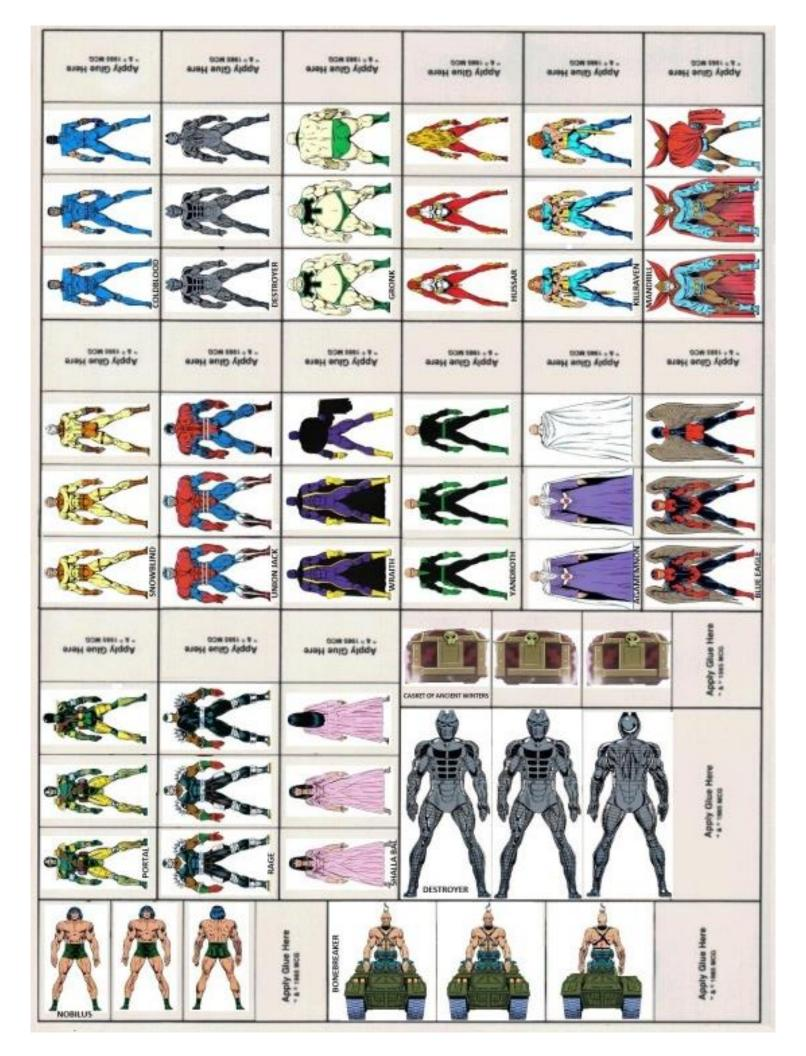








Apply Glue Here	Å	PIP THE TROOL	Apply Glue Here & 9 1966 MCG		
	*		K	-	
	*				
SCANECROW	ALETA ALETA	Esson IV.		Trocont.	
Apply Glue Here	Apply Glue Here	Apply Glue Here BOM 8691 * 8 *	Apply Glue Here	Apply Glue Here & . 4 1966 MCG	Apply Glue Here
		·X			
ELYSHIA	LANDING	DAINE DEHINING	MAN-BEAST	Possesson	
Apply Glue Here	Apply Glue Here BOM Seer 9.8 *	Apply Glue Here DOM 3861 5 & *	Apply Glue Here	aneH euiD yiqqA DOM 8861 5.8 ×	Apply Glue Here
À	**	K	+		
			+600	CX.	•
WYATT WINGFOOT	Висконом	*	CHANGELING	CULTURION	•
Apply Glue Here	Apply Glue Here	Apply Glue Here	eneH eulið ylggA DOM 3891 5 & #	Apply Glue Hore DOM 88er 5 & ~	Apply Glue Here

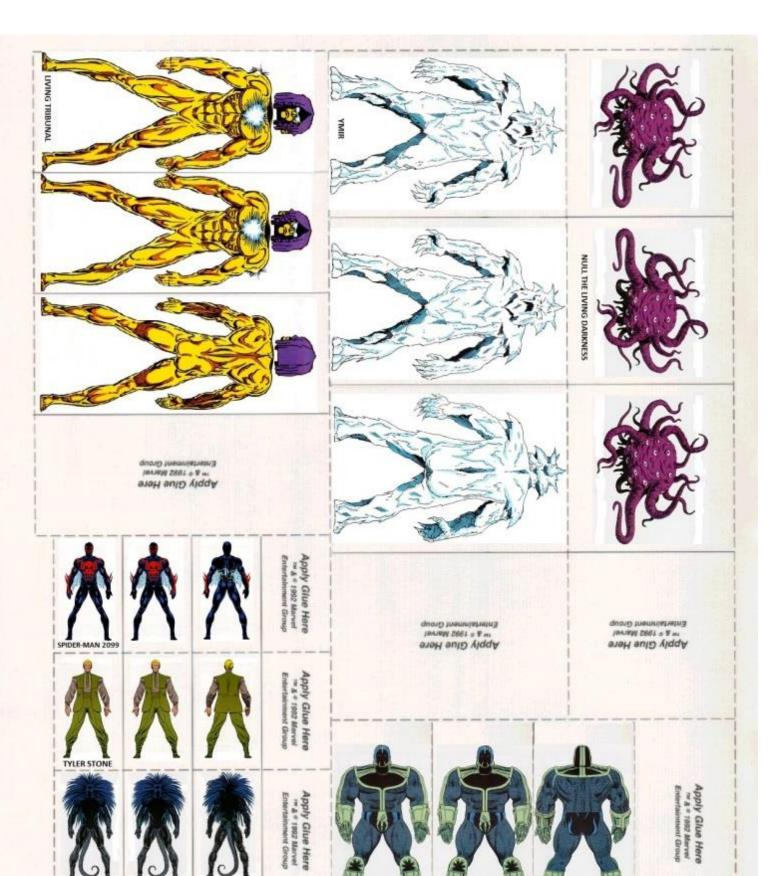










FOLD ALONG LIGHT BLACK LINES, CUT ALONG HEAVY BLACK LINES

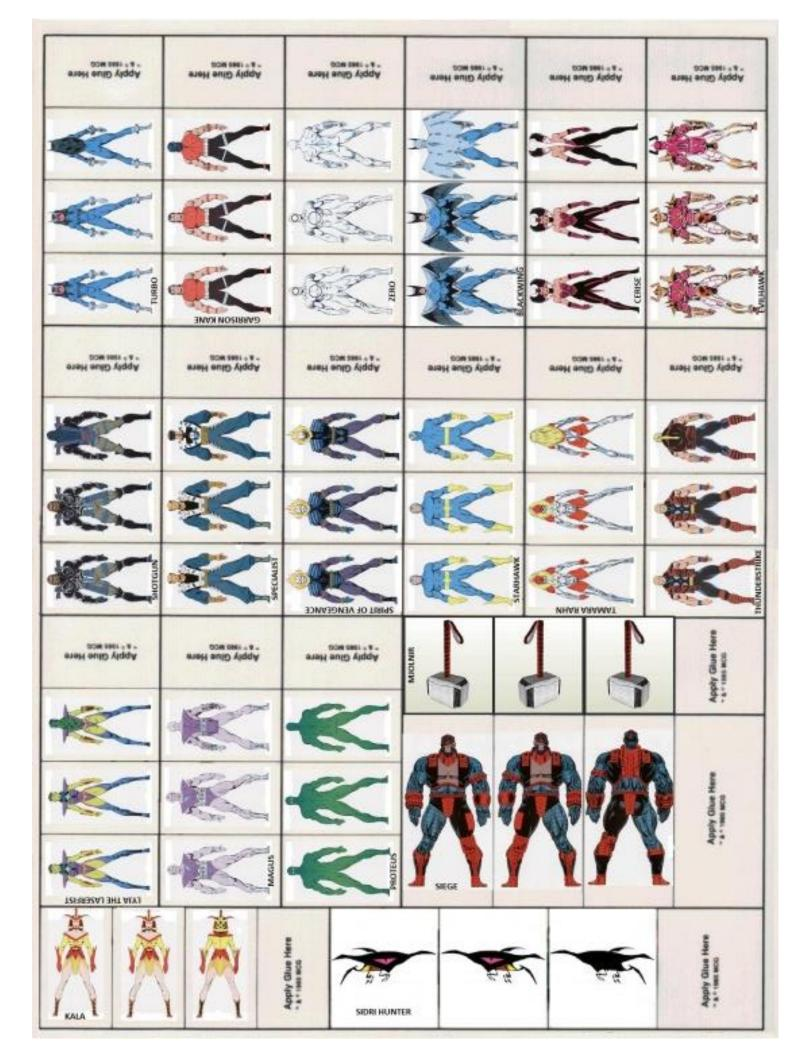



Apply Glue Here

SAVAGE STEEL










Apply Glue Here may a 1982 Marvel Croup Engineers Group














Apply Give Here
** 4 * 1902 Bernet
Entertainment Group

Apply Glue Here
"As 1982 Marvel
Entertainment Group

Apply Glue Here
19 & 1982 Marvel
Entertainment Group





Apply Glue Here was seen a se seen a seen a





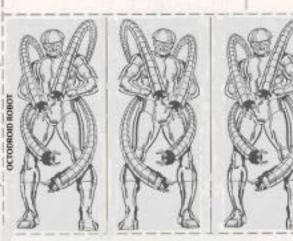













Apply Glue Here



FOLD ALONG LIGHT BLACK LINES, CUT ALONG HEAVY BLACK LINES



Apply Glue Here 2016	SCARLET SPIDER		Apply Glue Here 2016		
ðie:					
6					
Q ==	FOWER MAN	KOMINOX	The second section is a second section in the second section in the second section is a section section in the section section in the section section is a section section section in the section section is a section sec	PROJECT PEGASUS SECURITY	PROJECT PEGASUS SECURITY
Apply Glue Here 2016	Apply Glue Here 2016	Apply Glue Here 2016	Apply Glue Here 2016	Apply Glue Here 2016	Apply Glue Here 2016
		No.			
			-		
HIOOI388VS		NAME OF THE PROPERTY OF THE PR	DANEEDEVIL	PROIECT PEGASUS SECURITY	PROIECT PEGASUS SECURITY
Apply Glue Here 2016	Apply Glue Here	Apply Glue Here 2016	Apply Glue Here 2016	Apply Glue Here 2016	Apply Glue Here 2016
4	C	Name of the state		\$ 200	-
		·*		200	9
		c &	~~~	\$500 \$700	
Apply Glue Here	Apply Glue Here	Apply Glue Here	Apply Glue Here	Apply Glue Here 2016	Apply Glue Here 2016



ADVENTURE FOLD-UP Figures Volume 2

By George Henson

Will the real MARVEL SUPER HEROES[™] please stand up?

Add a new dimension to your MARVEL SUPER HEROES GAME – the third dimension! These MARVEL SUPER HEROES ADVENTURE FOLD-UP Figures are three-dimensional figures of your favorite heroes and villains. This package includes over 500 figures, and updates many of the figures previously unavailable... until now! The Figures include members of the Mighty Avengers, Fantastic Four Uncanny X-Men, A.I.M., Doctor Doom, Galactus, and bunches more. You've been waiting for this one, Marvelites - Don't miss it!

This package includes 46 sheets of full-color, fold-up figures and simple, illustrated instructions. Assembly required.

